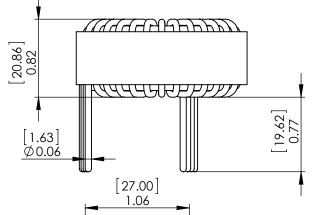
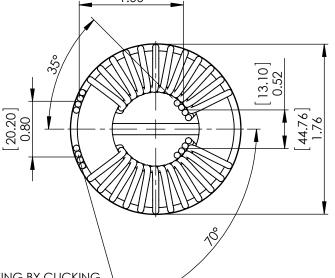
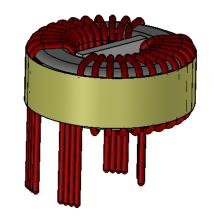
FOR REFERENCE ONLY

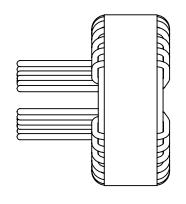




FINISH

DO NOT SCALE DRAWING





THE PART NUMBER ON THE WEBSITE.

4. PLEASE REFER TO OFFICIAL AUTOCAD PDF DRAWING BY CLICKING

3. DIMENSIONS ARE FOR REFERENCE ONLY WITH NO TOLERANCES.

THE SOLIDWORKS DRAWING.

- 2. DIMENSIONS SHOWN ARE FOR ONE TYPICAL UNIT USED IN
- 1. DRAWING DERIVED FROM SOLIDWORKS STEP FILE.

NOTES: UNLESS OTHERWISE SPECIFIED, READ FROM BOTTOM UP.

PROPRIETARY AND CONFIDENTIAL

THE INFORMATION CONTAINED IN THIS DRAWING IS THE SOLE PROPERTY OF COIL WINDING SPECIALIST, INC. ANY REPRODUCTION IN PART OR AS A WHOLE WITHOUT THE WRITTEN PERMISSION OF COIL WINDING SPECIALIST, INC. IS PROHIBITED.

	UNLESS OTHERWISE SPECIFIED:		NAME	DATE	
	DIMENSIONS ARE IN INCHES TOLERANCES: FRACTIONAL± ANGULAR: MACH± BEND ± TWO PLACE DECIMAL ± THREE PLACE DECIMAL ±	DRAWN	JJ	05/16/20	
		CHECKED	TN	05/16/20	TIT
		ENG APPR.	JL	05/16/20	
		MFG APPR.	JL	05/16/20	
	INTERPRET GEOMETRIC TOLERANCING PER:	Q.A.	JM	05/16/20	
		COMMENTS:			
	MATERIAL				CI

	NAME	DATE	PDF DERIVED FROM SOLIDWORKS	
RAWN	JJ	05/16/20		
HECKED	TN	05/16/20	SolidWorks Version of High Current Common Mode	
NG APPR.	JL	05/16/20		
FG APPR.	JL	05/16/20		
.A.	JM	05/16/20		

rks Version of ommon Mode Choke

REV SIZE DWG. NO. CM-161U-60A-SW Α SCALE: 1:1 WEIGHT: SHEET 1 OF 1

В