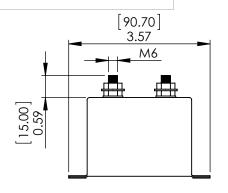
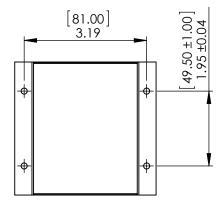
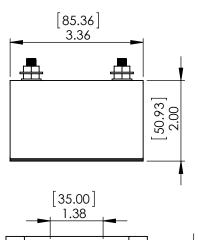
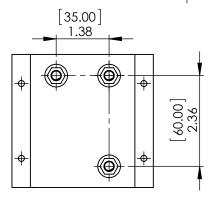
FOR REFERENCE ONLY

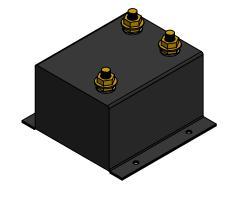
В

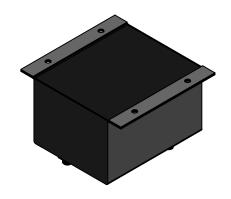












THE PART NUMBER ON THE WEBSITE.

- 4. PLEASE REFER TO OFFICIAL AUTOCAD PDF DRAWING BY CLICKING
- 3. DIMENSIONS ARE FOR REFERENCE ONLY WITH NO TOLERANCES.

THE SOLIDWORKS DRAWING.

- 2. DIMENSIONS SHOWN ARE FOR ONE TYPICAL UNIT USED IN
- 1. DRAWING DERIVED FROM SOLIDWORKS STEP FILE.

NOTES: UNLESS OTHERWISE SPECIFIED, READ FROM BOTTOM UP.

DDODDIETA DV	AND	CONFIDENTIAL
PROPRIEIARY	AND	CONFIDENTIAL

The information contained in this drawing is the sole property of coil winding specialist, inc. any reproduction in part or as a whole without the written permission of coil winding specialist, inc. is prohibited.

UNLESS OTHERWISE SPECIFIED:		NAME	DATE	
DIMENSIONS ARE IN INCHES TOLERANCES: FRACTIONAL± ANGULAR: MACH± BEND ± TWO PLACE DECIMAL ± THREE PLACE DECIMAL ±	DRAWN	JJ	07/24/20	
	CHECKED	TN	07/24/20	TITL
	ENG APPR.	JL	07/24/20	
	MFG APPR.	JL	07/24/20	
INTERPRET GEOMETRIC TOLERANCING PER:	Q.A.	JM	07/24/20	
	COMMENTS:			
MATERIAL				SIZ
FINISH				F
DO NOT SCALE DRAWING				SC

PDF DERIVED FROM SOLIDWORKS

TITLE:

SolidWorks Version of Electro-Magnetic Interference (EMI) Filter 50 AMPs (Battery Current)

DWG. NO.

EMI-P50A-SW

SCALE: 1:2.5 WEIGHT: SHEET 1 OF 1

1

2

В

Δ

REV

Α